# Bruno Electra-Ride III


Custom Curved Rail Stairlifts

Turning
Houses...
Back Into
Homes!





# Superior Styling



Your home's lovely curved staircase was once a highlight. Now, it's become a challenge. Bruno's Custom Curved Rail Stairlifts restore the function of your staircase for everyone, in beautiful, graceful style.

# Refinement

This is the benchmark for stairlift design and operation. The Electra-Ride III, Model CRE-2110, encompasses all the technological advances and aesthetic considerations in one magnificent stairlift. Using two 12V batteries which are powered by a battery charger that plugs into any household outlet, the Electra-Ride III provides uninterrupted access up and down the stairway, even if your home experiences a power outage.

# **Convenient Installation**

The Electra-Ride III is delivered fully equipped and ready for installation. The unit anchors to the steps, not the wall, and the starlift rail can be placed as close as 7" from the wall. When the chair's seat, footrest and arm rests are folded, there is plenty of room for family and guests to use the staircase unimpeded.

Bruno's wireless call/send system allows for faster and cleaner installations. Your custom designed rail has been assembled and tested extensively at Bruno's manufacturing facilities, ensuring a perfect fit in your home.



When the Electra-Ride III is in the folded position, with seat, footrest and arm rests raised, there is plenty of room for family and guests to use the stairway.



The simple, unique design of the rail hides all mechanical components, and installation requires no modification to your staircase.

# Quality Craftsmanship

#### Smooth & Stable


The Electra-Ride III delivers an effortless ride with subtle power and remarkable stability over any stairway configuration. Its strong, resilient drive system provides the safest operation and longest lasting durability for years to come, even when carrying a maximum load of 400 lb. And, the soft-start, soft-stop, solid state controller features a secure, comfortable ride.

### Designed for You!

Every aspect of the Electra-Ride III is a work of art. The seat, with upholstery selections, and carriage, incorporates everything Bruno has learned in the creation of the world's most comfortable, reliable stairlifts. The elegant, curved rail is produced by experienced craftsmen from exact measurements of your staircase. No two stairlifts are alike. Only the quality is consistent.




# Electra-Ride III Features



The new offset swivel seat makes the entry and exit position at the top landing safer and easier than ever!



The footrest and carriage safety sensors safely stop you, even if the slightest obstacle is in the way while you ride!



RAIL OPTION: The CRE-2110 can be equipped with an optional top or bottom park to facilitate an exit and remove the unit from the stairs.



The two wireless call/send controls make installation simple and clean with no wires running along the wall.

# Electra-Ride™ III CRE-2110 Specifications

#### Exceptional Value

- ◆ Locking swivel seat
- ◆ Two remote, wireless call/send controls
- Generous seat size 17.75" (451 mm) adjustable to 21.75" (552 mm) between the arms
- ◆ Footrest and carriage safety sensor and retractable seat belt
- Charging-station indicator lights at the top and bottom of the stairway
- ◆ Onboard audio and visual diagnostics make service easy and precise
- ◆ Meets all ANSI A18.1 requirements; CSA/C-US listed
- ◆ Bruno's Gold Warranty Five years for major components and two years on parts

#### **Convenient Installation**

- Rail installs to within 7" (178 mm) of the wall base on the application
- ◆ Installations can be done on either the inside or outside of most staircases.

#### **Comfort**

- ◆ Adjustable seat height for easier entry/exit at the top and bottom of the stairway
- ◆ Adjustable footrest height for added comfort
- ◆ Flip-up arms for easy wheelchair transfers
- ◆ Adjustable armrest width
- ◆ Contoured seat for maximum comfort

#### Battery-Powered Technology

- Ensures access even during power outages
- ◆ Powered by two 12V batteries; continuously charged by a 2A battery charger that plugs into any 110V household outlet
- ◆ Requires no special wiring

#### Smooth, Powerful Drive System

- ◆ Self-locking worm gear; rack-and-pinion
- ◆ Maximum rider weight of 400 lb (181 kg)
- Soft-start, soft-stop for the user's maximum comfort

### Ask us about our other...

# Home accessibility solutions and automotive products



OUTDOOR ELECTRA-RIDE™ **ELITE** Model SRE-2010E

The only 400 lb/181.8 kg capacity outdoor stairlift... an INDUSTRY EXCLUSIVE!



VERTICAL PLATFORM LIFT

Model VPL-3100

is one of the most stringent, widely-recognized quality standards in the world and your assurance that Bruno is committed to providing you with the

highest-quality, most reliable products in the industry. Ask your certified Bruno dealer for details on all Bruno independence products.



**VEHICLE LIFTS** 



TURNING AUTOMOTIVE SEATING<sup>™</sup> (TAS<sup>™</sup>)

Founded over 25 years ago, Bruno Independent Living Aids, Inc., is a world-wide manufacturer of accessibility products designed to enhance the lives of those challenged by limited mobility. In pursuing this goal, Bruno is proud to be the only U.S. manufacturer of indoor/outdoor stairlifts, interior/exterior scooter, powerchair and wheelchair vehicle lifts and Turning Automotive Seating™ (TAS™) products to be ISO 9001 Certified. This

#### Represented by:







# BRUNO INDEPENDENT LIVING AIDS, INC. 1780 Executive Drive, P.O. Box 84, Oconomowoc, WI 53066

www.bruno.com

